

as at June 30, 2022

TICKER	NAV	NAV CHANGE	MARKET PRICE
LEAD	\$15.15 (LEAD)	-1.28% (LEAD)	
LEAD.B	\$14.91 (LEAD.B)	-1.43% (LEAD.B)	
LEAD.U	\$15.31 (LEAD.U)	-1.23% (LEAD.U)	
STYLE	NUMBER OF HOLDINGS	AUM	TARGET YIELD*
Actively Managed	54	\$39.252 M	7.00%



Who Should Consider this ETF?

Investors:

- Seeking long-term capital appreciation through exposure to equity securities of domestic and international companies that are leaders in sectors that stand to benefit from medium and long term economic trends
- Willing to take the risk associated with equity investments; and
- Seeking increased yield from a covered call strategy

Performance

TICKER	NAV	1D	ТМ	3М	6M	YTD	١Y	2Y	3Y	4Y	SI**
LEAD	\$15.15	-1.28%	-8.29%	-21.84%	-32.32%	-31.80%	-30.39%				-8.71%
LEAD.B	\$14.91	-1.43%	-7.04%	-19.75%	-31.61%	-30.65%	-28.01%				-9.33%
LEAD.U	\$15.31	-1.24%	-8.58%	-22.22%	-32.27%	-31.85%	-30.68%				-8.62%

** Performance since inception on September 9, 2020.

Calendar Year Performance

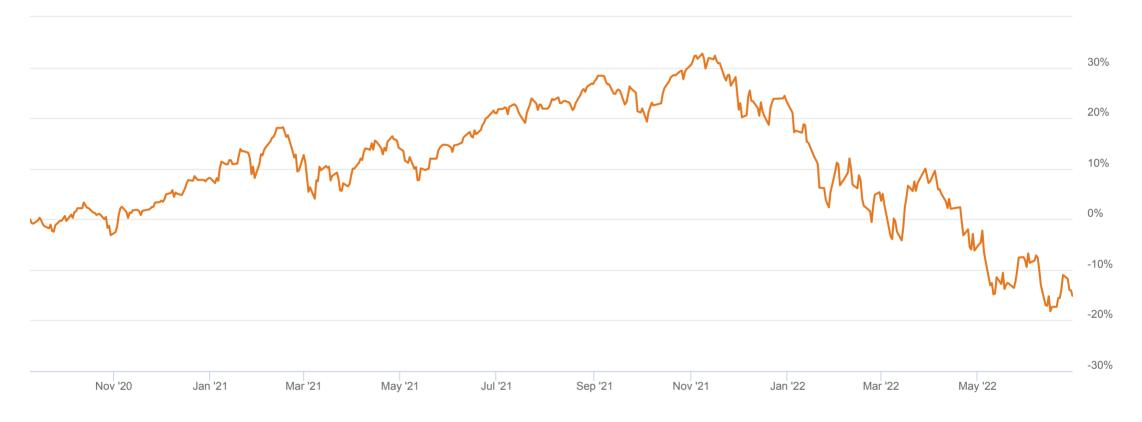
TICKER/FUND	2017	2018	2019	2020	2021
LEAD	-	-	-	8.13%	14.18%
LEAD.B	-	-	-	5.63%	13.54%
LEAD.U	-	-	-	5.96%	13.18%





Cumulative Total Return (%) - LEAD

As at June 30, 2022





as at June 30, 2022

Fund Details

CUSIP 300543105 (LEAD) 300543204 (LEAD.B) 300543303 (LEAD.U)	TICKER LEAD LEAD.B LEAD.U	LISTING EXCHANGE Toronto Stock Exchange (TSX)
INCEPTION DATE September 9, 2020	CURRENCY Hedged to CAD (LEAD) Unhedged to CAD (LEAD.B) USD (LEAD.U)	REGISTERED INVESTMENT ELIGIBILITY Yes
STYLE Actively Managed	MANAGEMENT FEE 0.75% (plus applicable sales taxes)	DISTRIBUTION FREQUENCY Monthly



as at June 30, 2022

Top 10 Holdings

As at Jun 30, 2022

NAME	WEIGHT	TICKER	SECTOR	COUNTRY
UnitedHealth Group Inc	5.33%	UNH US EQUITY	Healthcare	UNITED STATES
Thermo Fisher Scientific Inc	4.22%	TMO US EQUITY	Healthcare	UNITED STATES
Meta Platforms Inc	3.53%	META US EQUITY	Entertainment	UNITED STATES
Goldman Sachs Group Inc/The	3.52%	GS US EQUITY	Finance	UNITED STATES
High Interest Savings Account Fund	3.51%	HISA CN EQUITY	Funds	CANADA
Evolve Global Healthcare Enhanced Yield Fund	3.35%	LIFE CN EQUITY	Healthcare	GLOBAL
Visa Inc	3.22%	V US EQUITY	Finance	UNITED STATES
Twitter Inc	3.22%	TWTR US EQUITY	Entertainment	UNITED STATES
Evolve Cloud Computing Index Fund	3.22%	DATA CN EQUITY	Technology	GLOBAL
Intuit Inc	3.16%	INTU US EQUITY	Finance	UNITED STATES



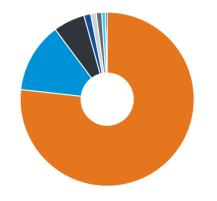
as at June 30, 2022

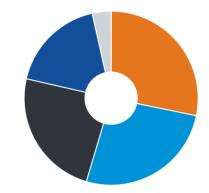
Geographic Allocation

As at Jun 30, 2022

Sector Allocation

As at Jun 30, 2022





NAME	WEIGHT
UNITED STATES	76.75%
GLOBAL	13.04%
CANADA	5.87%
DENMARK	1.25%
SWEDEN	1.05%
SINGAPORE	1.00%
GERMANY	0.70%
JAPAN	0.32%

NAME	WEIGHT
Healthcare	28.23%
Technology	26.36%
Finance	23.98%
Entertainment	17.91%
Funds	3.51%



as at June 30, 2022

* Estimate only. Actual yield changes daily based on market conditions. Target yield is gross of MER.

The indicated rates of return are the historical annual compound total returns net of fees (except for figures of one year or less, which are simple total returns) including changes in per unit value and reinvestment of all dividends or distributions and do not take into account sales, redemption, distribution or optional charges or income taxes payable by any security holder that would have reduced returns. The rates of return shown in the table are not intended to reflect future values of the ETF and mutual fund or returns on investment in the ETF and mutual fund. ETFs and mutual funds are not guaranteed, their values change frequently, and past performance may not be repeated.

Commissions, management fees and expenses all may be associated with exchange traded mutual funds (ETFs). Please read the prospectus before investing. ETFs are not guaranteed, their values change frequently and past performance may not be repeated. There are risks involved with investing in ETFs. Please read the prospectus for a complete description of risks relevant to the ETF. Investors may incur customary brokerage commissions in buying or selling ETF units.

Investors should monitor their holdings, as frequently as daily, to ensure that they remain consistent with their investment strategies.



Evolve ETFs

Scotia Plaza, 40 King Street West, Suite 3404, Toronto ON M5H 3Y2 416.214.4884 | 1.844.370.4884 | **evolveetfs.com**

The world is evolving. Your investments should too.